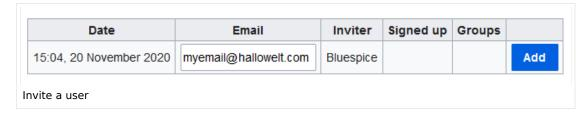


Manual: Extension/InviteSignup

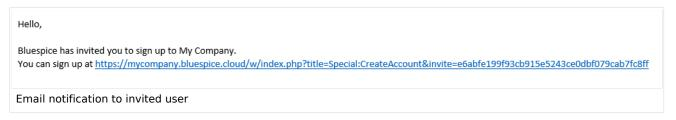
A quality version of this page, approved on 20 November 2020, was based off this revision.

Inviting a user

To set up user accounts, administrators should use the page *Special:InviteSignup*. This sends an email invitation to new users and the users can create their own login information by following the sign-up link in the email invitation.

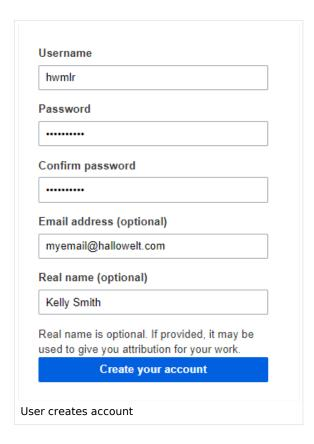


After providing an email address and clicking Add, an email is sent to the invited user.

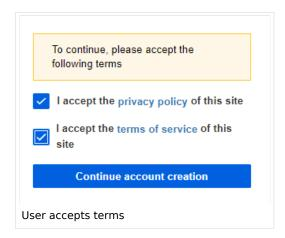


When the invited user clicks on the provided sign-up link, the page *Create account* appears in the browser. The user can now create a wiki account.





After clicking *Create your account*, the user is asked to accept the privacy policy and terms of service.



After checking both checkboxes, the user can finish the account creation process and is automatically logged in.